Tract Inspections in LRM

Viewing Pre vious Year's Inspections	
Entering Current Year's Inspection	
Printing a ll the Inspections for a specific Tract	
Support	

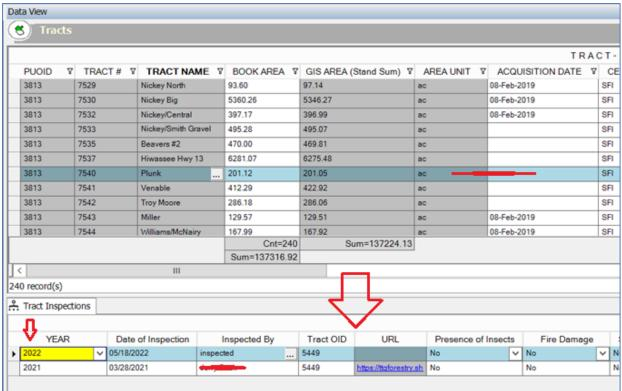
Thank you for entering all of your tract inspections each year. They are now loaded into a new LRM table and are available to foresters and regional managers.

Viewing Previous Year's Inspections

In LRM, select a tract in the treeview:



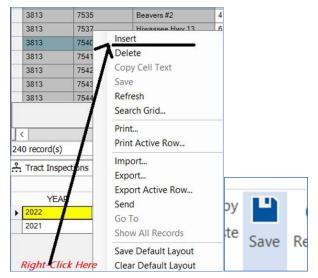
• A child grid will show under each tract now. It contains the inspections entered since 2021 for that tract.





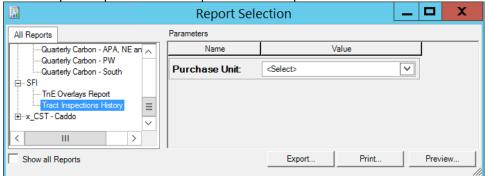
Entering Current Year's Inspection

 Annual Tract Inspections will be entered directly in LRM (for those not managed by TTG). For that, right-click anywhere in the child grid and select "Insert" in the context menu.
Fill out all the fields and hit SAVE in the toolbar and post your version as you normally do for contracts.



Printing all the Inspections for a specific Tract

• You can also print reports with all inspections for a specific Purchase Unit:



For TTG-only

- TTG-managed tract inspections can be entered using the procedure above or you can still use the Map Portal or the FMA app, which should be available today.
- Managers, soon we'll send out a spreadsheet summary with all the 2022 Inspections for reference and actions on the comments.

Support

• Fortraining and refresh on procedures: *Open the <u>TTG LEARN</u>* PORTAL. Email to <u>Irm.support@ttgforestry.com</u>

Internal Use Only